# Flora of North America Newsletter

Volume 20, Numbers 1 and 2

finished on target. I want to thank all lead editors and taxon editors for their dedication to the project and for their strong commitment.

Like any body, the FNA board and the EXC evolve over time. Firstly, I want to thank Rich Rabeler, whose term with the EXC is expired. He has been generous with his time and efforts and the whole EXC is thankful for his contribution.

Secondly, I wish to thank two members of the board for their long commitment to the project. John McNeill served the project in many capacities, notably as chair of the project before its recent transformation. Mary Barkworth has worked on the EXC and, more importantly, has been the tireless editor of the Grass volumes, 24 and 25, the former nearing publication at this moment. We wish them the best in their future pursuits.

(continued on page 2)

# CHANTICLEER FOUNDATION RENEWS PARTNERSHIP WITH FLORA OF NORTH AMERICA ASSOCIATION FOR 2007

At its recent Board Meeting the Chanticleer Foundation, which has provided core support to FNA since 2000, approved a request for \$300,000 for 2007. The Chanticleer Foundation primarily has responsibility for Chanticleer, an internationally renowned and extremely beautiful pleasure garden in Wayne, Pennsylvania, outside Philadelphia. It also partners with a very few, select, locally and regionally important horticultural endeavors; Flora of North America has been one of its few national and international partnerships. The current support will be critically important during a year of transition, as the FNAA endeavors to attract funding from other sources to complete the project.

## PRESIDENT'S REPORT: FLORA OF NORTH AMERICA ASSOCIATION

### Luc Brouillet, FNA president, Université de Montréal

The FNA board of directors met in October 2005 (and October 2006), and a meeting of the Executive Committee (EXC) was held in April 2006. Additionally, numerous e-mail votes were conducted by the EXC on diverse issues relating to management of the project. During that time, in collaboration with other members of the EXC, I have been active in recruiting candidates for the board (now elected), and in particular to fill the position of co-chair of the Information Technology Committee (ITC). The establishment of the ITC has become essential for the FNAA, given the number of organizations now wishing to link their databases with ours, or to use our information in various ways. Knowledge of IT issues and a presence in IT biodiversity networks has become essential for the association.

In June, I represented the FNAA at the Compositae International Alliance (TICA) Meeting in Barcelona, Spain, where the association offered a reception in celebration of the publication of the 3 volumes of the Asteraceae in 2006. The volumes were well received by the community. A copy of the volumes was given to our host, Dr. Alfonso Susanna of the Barcelona Botanic Institute. In August, I presented a brief overview of the Asteraceae volumes at the FNA Symposium, organized by Dr. Nancy Morin, during the Botany 2006 meeting in Chico, California.

Currently, progress in volume production is still two per year, slightly slower than expected. Yet the lead editors of all volumes have made tremendous efforts to ensure a regular output. In 2007, we are convinced that volume publication will match expectations. The establishment of the various lead centers will help push volumes along at a more regular rate. Nonetheless, the lack of editors and the slow delivery by authors, often overcommitted (sometimes by FNA itself), are problems we will need to solve for future volumes if we are to ensure that the volumes are FNA

January–December 2006

### President's Report, (continued from page 1)

Thirdly, I would like to welcome five new members to the board: Drs. Lynn Gillespie, Geoff Levin, James Macklin, Gordon C. Tucker, and Alan S. Weakley. They have all accepted great tasks in joining us. We will need more such committed individuals before the project is completed.

Finally, I would like to thank a formidable and committed body of people who are ensuring that the FNA volumes become a reality: the members of the board. The close collaboration I have enjoyed with them over the last three years has helped to make the project a success. I look forward to more years of collaboration with them.

# FLORA OF NORTH AMERICA: 2006 IN REVIEW

### Nancy Morin, FNA vice president for business and development

The Flora of North America Association has made great progress on:

- 1. Working toward completion of two volumes for submission to the publisher in 2006
- 2. Working toward completion of two or more volumes for submission in 2007
- 3. Recruiting editors and authors for all remaining volumes

*The Flora of North America* (FNA) project is a cooperative program to produce a comprehensive account of the plants of North America north of Mexico. The *FNA Newsletter* is edited by Barney Lipscomb, Newsletter Editor, Botanical Research Institute of Texas, with the assistance of Kristin Pierce, Assistant Editor, Missouri Botanical Garden. The newsleter is printed at the latter institution and is published twice a year by the Flora of North America Association to communicate news about the FNA project and other topics of interest to North American floristic researchers. For more information, please see the FNA Web site, http://www.fna.org.

Readers are invited to send appropriate news items to: Barney Lipscomb, Newsletter Editor Leonhardt Chair of Texas Botany Botanical Research Institute of Texas 509 Pecan Street Fort Worth, TX 76102-4060, USA Items can also be sent by e-mail to: barney@brit.org

- 4. Developing partnerships to make Flora of North America more widely accessible via the internet
- 5. Promoting the project within the botanical community and to wider audiences
- 6. Pursuing fundraising opportunities, an ongoing effort
- 7. Finishing strong for 2006. (Summary)

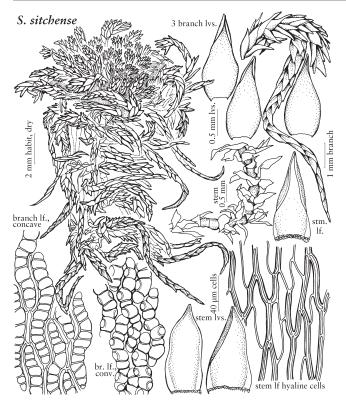
1) Volume 24, the first volume on grasses, submitted to OUP, 23 Nov 2006.—Accounts of grasses are being published in two volumes; Volume 25 was published in 2003 and treated 733 species in 783 pages. Volume 24 treats 650 species in 113 genera and 14 tribes and will also contain keys to all the tribes of grasses. Completion of Poaceae—the grass family—for Flora of North America is an enormous accomplishment and one that is extremely important for agriculture and range science.

Volume 27, the first volume on mosses and liverworts, in press.—FNA volumes 27, 28 and 29 concern nearly 1900 species of North American bryophytes: the mosses, liverworts, and hornworts, and together are called the Bryophyte Flora of North America. The first flora of mosses of North America was published in 1884 by Lesquereux and James. Since then, a number of excellent regional floras have been published, but there has been a real need for a comprehensive modern treatment of mosses for North America north of Mexico. It is an innovative step to include mosses in Flora of North America. Volume 27, acrocarpous mosses, contains 32 families, 128 genera, and 704 species; the accounts prepared by 35 different authors and will be published in early 2007.

**Volumes 28–29.** In addition to work on this first volume, the Bryophyte editorial team has been working on Volume 28, scheduled for publication in 2008, with about half of the 195 genera and 42% of the 665 species having been submitted and in the review and editing process—38% of the species are in final form. For Volume 29, due in 2010, 18% of the 120 genera and 20% of the 516 species are in hand.

Management, editing, and botanical illustration of the bryophyte volumes are undertaken at the Missouri Botanical Garden under the direction of Dr. Richard Zander. He coordinates and facilitates the work of more than 80 specialists worldwide. Of particular note are the illustrations, which are scientifically accurate and exquisite in both detail and beauty. Dr. Patricia Eckel, herself a bryologist, is preparing all of the illustrations.

2) Preparation of Volumes 6, 7, 8, and 9 planned for submission in 2007.—Volume 6 (including the pitcherplant and sundew families, mallows, peonies, and violets); Volume 7 (mustards, capers, and willows)



Sphagnum sitchense drawn by Patricia M. Eckel Flora of North America, Volume 27, page 93

brings together the lifetime work on willows of Dr. George Argus, one of the founding editors of FNA; Volume 8 (including stonecrop, heather, hydrangea, primula, and saxifrage families); Volume 9 (including the rose family) contains many large and complex genera. Chanticleer funding has been used to allow authors to travel to herbaria and to meet with each other so they can work collaboratively. See pages 9–11 for updated information on these and other volumes.

3) Recruiting Authors and Editors for Future Volumes, Through Completion of the Project.—Flora of North America has been particularly concerned about the attrition of botanists who have the knowledge, skill, and time to contribute to the flora. Earlier this year the list of remaining families was examined to assess and reconfirm the availability of authors who had signed up 10-20 years ago and to evaluate the workloads of long-time editors. We are extremely pleased that over the past two years we have added ten new members to the Board of Directors, and several additional editors to the team. At the annual Board meeting in October, 2006, the expanded group agreed on editor assignments for virtually all remaining families and was able to identify potential authors for many unassigned genera. We have been working since then to contact these potential authors and to recruit additional editors for some of the remaining families.

4) Developing Partnerships to Make FNA More Widely Available on the Internet.—The Flora of North America website contains information about the project, resources for authors and editors, and text, illustrations, and maps for all published volumes. The USDA PLANTS database, which is the main reference for plant information used by federal and state agencies and by NatureServe (the former scientific arm and heritage programs of The Nature Conservancy), links to Flora of North America treatments and receives millions of hits each month. During the past year the PLANTS website has developed a collaborative agreement with the lead editorial center at University of Kansas to integrate its data with Flora of North America data. NatureServe has indicated an interest in using FNA as a primary reference. The National Biological Information Infrastructure unit of U.S. Geological Survey has offered staff and computer facilities to make FNA data more widely available and more easily searched. And, several federal agencies and herbaria have indicated an interest in linking to FNA data. To facilitate these partnerships, FNA has established an Information Technology Committee (ITC) of experts in bioinformatics. The committee met during the FNA Board meeting in October 2006. Immediately after that Board meeting, the Taxonomic Databases Working Group (TDWG) had its annual meeting also in St. Louis, and FNA ITC members were able to learn about current developments in the field, see demonstrations of new software systems, and network with colleagues.

5) Promoting the Project within the Botanical Community and to a Wider Audience.-Publication of the three volumes of Asteraceae was a true milestone for Flora of North America. To celebrate and promote this accomplishment, FNA hosted receptions during the 2006 Botany meetings and at a meeting of the International Compositae Alliance. Press releases were sent to all authors so they could locally publicize their part in the project, and to science writers at major newspapers. Emily Green, who writes articles about plants for the Los Angeles Times did a long article on the sunflower family in which FNA was mentioned. A series of 12 note cards, each featuring the botanical illustration of a sunflower family species on the front and information about the artist, author, and species on the back, were produced for sale at the Botany meetings, annual Symposium at Missouri Botanical Garden, and to botanical garden and natural history museum shops (see page 4 for more information).

FNA organized a symposium "Flora of North America: Synergy within the botanical community" at

(continued on page 4)

#### FNA 2006 (continued from page 3)

the 2006 Botany meetings and conducted a workshop there for authors and editors. It also had an information table at the meetings.

A funding campaign to encourage botanical gardens, native plant societies, specialty plant societies and clubs, and garden clubs, to sponsor the botanical illustrations is about to be launched. In addition to helping support the artwork, this will bring Flora of North America to the attention of a wide audience and offers an opportunity for the societies, gardens, and museums to promote native plants and their own involvement. Nearly 500 illustrations are currently in preparation, and we have a list of about 700 organizations to approach (see page 7 for more information).

6) Fundraising Efforts.—FNA continues to explore all possibilities for funding. We are grateful to the Chanticleer Foundation for their visionary support of the project. Letters of inquiry have been sent to 70 potential funders, and full proposals were submitted to the Compton Foundation, the George Gund Foundation, and the Jamee and Marshall Field Foundation. No positive responses have been received to any of these except from the Giles Mead Foundation, which is still considering our request.

### FNA NOTE CARDS

To celebrate publication of the Asteraceae volumes, FNA created a set of 12 note cards ( $4 \times 6$ ") featuring FNA plants, artists, and authors. Each card reproduces the botanical illustration of the taxon on the front, and a distribution map, taxonomic placement, and notes about the taxon, author, and artist on the back. This first set includes the following 12 different cards plus envelopes:

### TAXON

Arctanthemum arcticum subsp. polare Baccharis halimifolia Cirsium douglasii var. breweri Dicranocarpus parviflorus Echinacea pallida Helianthus maximiliani Madia elegans Munzothamnus blairii Pluchea odorata var. odorata Packera cymbalaria Senecio amplectens var. holmii Townsendia florifer

#### AUTHOR

Luc Brouillet Scott Sundberg David Keil Justin Allison Lowell E. Urbatsch Edward E. Schilling Bruce Baldwin & John Strother Leslie Gottleib Guy Nesom Debra K. Trock Ted Barkley John L. Strother

#### ARTIST

Yevonn Wilson-Ramsey Bee F. Gunn John Myers Linny Heagy John Myers Marjorie C. Leggitt Barbara Alongi Bee F. Gunn Barbara Alongi Linny Heagy Yevonn Wilson-Ramsey Yevonn Wilson-Ramsey

To order:

Name:

Address: \_

Phone No. (in case of questions): \_

Number of sets of 12 \_\_\_\_\_× US\$12/each: total enclosed (checks only)\_\_\_\_\_

Send order form and payment to: Nancy Morin FNA Business Office P.O. Box 716 Point Arena, CA 95468 USA

For non-US orders, or if you can suggest a botanical garden, museum, nursery, or other gift shop that might like to carry the cards, please email nancy.morin@nau.edu



Asteraceae Martinov (tribe Heliantheae) subtribe Helianthinae Cassini ex Dumortier. Flora of North America north of Mexico Volume 21.
Heliantbus maximiliani Schrader. 0–300(–2100) m. Heliantbus

maximilari appears to be native to midcontinental prairie regios and has spread along railroads and highways into all areas of North America.

Ecology and Evolutionary Biology at the University of Tennessee Knoxville.

Artist: Marjore C. Leggin, menance professional industrator (Leggitt Design) Boulder, Colorado. Marj's illustrations for the FNA project appear in Volumes 19, 20, and 21.



Funding for a proposal submitted to the National Science Foundation for support of work on the legume family (Volumes 10 and 11) was declined. The Board of Directors is studying reviewer comments and discussing ways to resubmit the proposal. Miami University, Oxford, Ohio, is the administering institution for this proposal.

7) Summary.—Flora of North America is in the strong position of having substantial work completed on the next four volumes to be published, solid editor and author assignments for most of the remaining families, a production schedule and productivity track-record that will encourage timely submission of manuscripts, and increased resolve by major data providers to use FNA as a major resource. The partnership with the Chanticleer Foundation has made this progress possible.

## FLORA OF NORTH AMERICA ASSOCIATION OFFICERS AND EXECUTIVE COMMITTEE:

Luc Brouillet, President (2006–2009) Craig C. Freeman, Secretary (2006–2009) Barney Lipscomb, Treasurer (2006–2009) James L. Zarucchi, Vice President and Editorial Director (2006–2009) Nancy Morin, Vice President for Business and Development (2006–2009) At large members of executive committee: Wayne J. Elisens (2004–2007) Bruce Ford (2006–2009) Robert W. Kiger (2006–2009) David F. Murray (2004–2007)

# FNA WELCOMES NEW REGIONAL REVIEWERS

Christopher Sean Blaney is a botanist and Assistant Director of the Atlantic Canada Conservation Data Centre in Sackville, New Brunswick. He is a member of the Vascular Plant Species Specialist Committee of COSEWIC (Committee on the Status of Endangered Wildlife in Canada) and is also a member of the Nova Scotia Atlantic Coastal Plain Flora Recovery Team. Chris works with other experts to determine the rarity of vascular plants, bryophytes, and lichens in each province, maintaining a GIS database of rare species occurrences, and conducting field research on rare species distribution. His expertise and activities are primarily in the vascular plants of the three Maritime provinces-NB, NS, and PEI. Through his fieldwork over the last seven years, he has discovered almost 4000 rare plant records, including more than 30 new

### provincial records.—*Recommended for Eastern Canada by Luc Brouillet*.

**Curtis R. Björk** is a self-employed botanical contractor and is affiliated with the Stillinger Herbarium, University of Idaho. He has extensive floristic experience in the flora of Idaho and eastern Washington. Curtis has expertise in lichens, bryophytes, and vascular plants. He is author or coauthor of three new species and one new subspecies. His publication list demonstrates that he is an energetic and productive young scientist.— *Recommended for the Rocky Mountain Region by Ron Hartman and Aaron Liston*.

Lynn Gillespie is a research scientist at the National Museum in Canada with an extensive knowledge of the flora of the NWT and Nunavut. Her taxonomic expertise includes the Poaceae and Euphorbiaceae. She has also joined the Board of Directors of FNAA.— *Recommended for Western Canada by Bruce Ford*.

**Carolyn Parker** is a botanist and is associated with the University of Alaska herbarium. She has participated in expeditions throughout boreal and arctic Alaska and Yukon. Carolyn is a constant user of floras and monographs and that, combined with her knowledge of floristics, makes her an ideal regional reviewer for Alaska and Yukon.—*Recommended for Alaska by Dave Murray*.

**Richard Carter** is curator of the herbarium and professor at Valdosta State University in southern Georgia. His primary taxonomic interests lie in Cyperaceae. Richard is also a very knowledgeable and active general collector, particularly in the critical Southeastern Coastal Plain. Richard's participation as a reviewer will be particularly valuable for the Deep South areas of Georgia, Alabama, Mississippi, north Florida, and South Carolina.—*Recommended for the southeastern U.S. by Alan Weakley*.

Jon Rebman, Curator of Botany at the San Diego Natural History Museum since 1996, is a specialist in the floristics of southern California and the peninsula of Baja California and is a key participant in the San Diego County Plant Atlas Project. He specializes in Cactaceae.—*Recommended for the southwestern U.S. by Nancy Morin.* 

Margriet Wetherwax has worked as a plant taxonomist in the Jepson Herbarium since 1988, specializing in plant identification throughout California but especially the central coast. She is the managing editor for the Jepson Flora Project and works on Scrophulariaceae, Plantaginaceae, and New Regional Reviewers (continued from page 5)

Orobanchaceae.—*Recommended for the southwestern* U.S. by Nancy Morin.

## FLORA OF NORTH AMERICA REGIONAL COORDINATORS AND REVIEWERS AS OF 30 OCT 2006

### Boufford, David (david\_boufford@harvard.edu)

—coordinator: Northeastern United States, including Conn., Ind., Maine, Mass., Mich., N.H., N.J., N.Y., Ohio, Pa., R.I., Vt.
Angelo, Ray—reviewer: Mass.
Cooperrider, Tom S.—reviewer: Ohio Haines, Arthur—reviewer: Conn., Maine, Mass., N.H., R.I., Vt.
Voss, Edward G.—reviewer: Mich. Yatskievych, Kay—reviewer: Ind.

#### Brouillet, Luc (luc.brouillet@umontreal.ca)

—coordinator: Eastern Canada, including Greenland;
St.Pierre & Miquelon; N.B., Nfld. and Labr., N.S.,
Ont., P.E.I., Que.
Blaney, Sean—reviewer: N.B., P.E.I.
Cayouette, Jacques—reviewer: Que. (and elsewhere)
Claude, Roy—reviewer: Que. (and elsewhere)
Crins, Bill—reviewer: Ont.
Halliday, Geoffrey—reviewer: Greenland
Morton, John K.—reviewer: N.S.
Oldham, Michael —reviewer: Ont.

Ford, Bruce (bford@ms.umanitoba.ca)—coordinator: Western Canada, including Alta., Man., N.W.T., Nunavut, Sask.

Gillespie, Lynn—reviewer: N.W.T. and Nunavut Gould, Joyce—reviewer: Alta. Harms, Vernon—reviewer: Sask. Packer, John—reviewer: Alta. Punter, Elizabeth—reviewer: Man.

Freeman, Craig (ccfree@ku.edu)—coordinator: North Central United States, including Ill., Iowa, Kans., Minn., Mo., Nebr., N.Dak., Okla., S.Dak., Wis.

Barker, William—reviewer: N.Dak. Cholewa, Anita—reviewer: Minn. Harriman, Neil A.—reviewer: Wis. Hoagland, Bruce—reviewer: Okla. Kaul, Robert B.—reviewer: Nebr. Larson, Gary E.—reviewer: S.Dak. Lewis, Deborah Q.—reviewer: Iowa McGregor, Ronald L.—reviewer: Kans. Stritch, Lawrence R.—reviewer: Ill. Yatskievych, George—reviewer: Mo.

### Hartman, Ron (rhartman@uwyo.edu)—coordinator:

Rocky Mountains, including Colo., Idaho, Mont., Utah, Wyo.

Björk, Curtis—reviewer: Idaho Heidel, Bonnie—reviewer: Wyo. B.E. Nelson—reviewer: Rockies Mountains (RM).

### Liston, Aaron (listona@science.oregonstate.edu)—

coordinator: Pacific Northwest, including B.C., Oreg., Wash.

Alverson, Edward—reviewer: Oreg. Ceska, Adolf—reviewer: B.C. Chambers, Kenton—reviewer: Oreg. Halse, Richard R.—reviewer: Oreg. Kozloff, Eugene—reviewer: Wash. Pojar, Jim—reviewer: B.C. Roche, Cindy—reviewer: sw Oreg. Zika, Peter—reviewer: Oreg., Wash.

Morin, Nancy (nancy.morin@nau.edu)—coordinator: Southwestern United States, including Ariz., Calif., Nev.

Hammond, H. David—reviewer: Ariz. Hrusa, Fred—reviewer: California Mason, Charles T. Jr.—reviewer: Ariz. Morefield, Jim—reviewer: Nev. Pinkava, Donald J.—reviewer: Ariz. Rebman, Jon—reviewer: Calif. Wetherwax, Margriet—reviewer: Calif.

Murray, Dave (ffdfm@uaf.edu)—coordinator: Yukon, Alaska

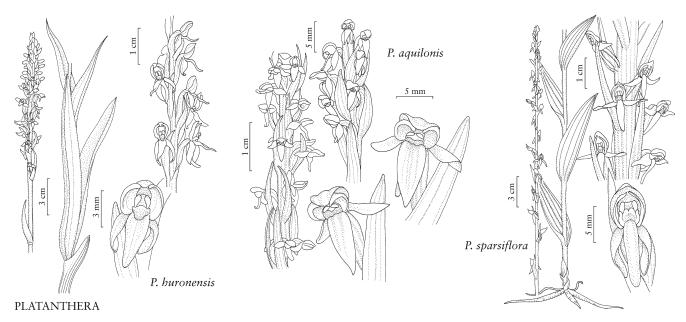
Bennett, Bruce—reviewer: Yukon Lipkin, Robert—reviewer: Alaska Parker, Carolyn—reviewer: Yukon, Alaska Stensvold, Mary—reviewer: Alaska

Poole, Jackie (jackie.poole@tpwd.state.tx.us) —coordinator: South-Central United States, including N.Mex., Tex. Lemke, David E.—reviewer: Tex.

Weakley, Alan (weakley@unc.edu)—coordinator:
Southeastern United States, including Ala., Ark., Del., D.C., Fla., Ga., Ky., La., Md., Miss., N.C., S.C., Tenn., Va., W.Va.
Alford, Mac—reviewer: Ala.
Carter, Richard—reviewer: Ga., Ala, Miss, n Fla., and S.C.
Cranfill, Raymond —reviewer: Ky.
Crook, Reed—reviewer: La.
Nelson, John B.—reviewer: S.C.
Sorrie, Bruce—reviewer: N.C.
Urbatsch, Lowell E.—reviewer: La.
Wieboldt, Tom—reviewer: Va.
Wofford, B. Eugene—reviewer: Tenn.

Wunderlin, Richard (rwunder@chuma.cas.usf.edu) coordinator: Fla.

Hansen, Bruce-reviewer: Fla.



*Platanthera* panel, drawn by Barbara Alongi Flora of North America, Volume 26, page 558

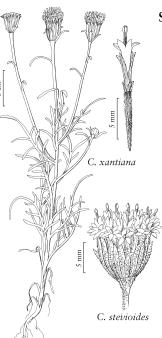
## SPONSOR BOTANICAL ILLUSTRATIONS AND HELP SUPPORT FNA

Twelve volumes out of a total of 30 have already been published, and publication of 3 or more volumes a year is anticipated for completion in 2011. Each volume is graced with exquisite and accurate botanical

illustrations drawn by professional artists. Every genus and about 1 in 6 species are illustrated. These lovely drawings enhance the technical descriptions and give readers a better idea of the characteristics of each species. Taxa to be illustrated are selected by the author; artists work from herbarium specimens, photographs, and living plants whenever possible.

To help support the cost of the illustrations, the Flora of North America Association (FNAA) invites individuals and organizations to sponsor one or more drawing. Sponsorships will be acknowledged in a special section of the relevant Volume, and sponsors will be provided with a high-quality reproduction in the original size of  $6^{1}/2 \times 11^{\circ}$ , suitable for framing and with permission to reuse the image.

FNAA hopes that individuals who love plants, and native plant societies, specialty plant groups and garden clubs will consider sponsoring illustrations, or that



Basic drawing with 1 detail, plus 1 inset *Chaenactis*, drawn by Linny Heagy Flora of North America Volume 21, page 406

horticultural or other businesses will take advantage of this opportunity to promote their interest in our native and naturalized plants. We have developed slightly different levels of support for "not-for-profit" and "for profit" entities.

> Sponsorship for a basic drawing (whole plant and 1–2 details) is \$200 for not-forprofits and \$250 for businesses. In some cases additional details are needed or a detail from a different species is included, and each of these costs \$50.

Generally, three species are represented on a full panel. The cost to sponsor a panel is \$600 for not-for-profits and individuals, and \$750 for businesses, plus the cost of additional details or

insets. These rates may be negotiable under special circumstances or in cases where multiple plates are being funded.

Want to go all out? Sponsor a full-color frontispiece! Only one per volume, for the modest donation of \$1000.

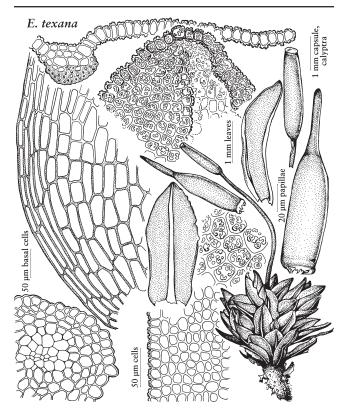
> Contact Nancy Morin (nancy.morin@nau.edu, 707/882-2528) or any member of the FNAA Board of Directors (www.fna.org) to learn more about sponsorship of FNA's botanical illustrations.

# FNA GUIDE FOR CONTRIBUTORS UPDATED

The new revised and updated *Guide for Contributors* is available on the FNA website at http:// hua.huh.harvard.edu/FNA/contributors.shtml. You will also find new information about microgrants and the updated FNA base maps. This new version is the result of discussions that began at the technical editors meeting March 2006 and continued with e-mail comments from numerous people. This version replaces the FNA Guide for Contributors dated March 2004.

# FNA MAPPING AND DISTRIBUTION STATEMENTS

Members of the Executive Committee recently discussed concerns about the mapping and distribution statements for taxa. For the distribution dot maps, FNA decided to continue using the single central dot to express distribution. This also holds for Canadian provinces, Alaska, and Greenland. Effectively immediately, authors or reviewers will no longer need to specify whether distribution is northern, central, or southern for these areas.



*Encalypta texana* drawn by Patricia M. Eckel Flora of North America, Volume 27, page 172

FNA encourages all authors to provide more precise geographic information, where necessary, in discussion. Please note, qualifiers in the distribution statements are not accepted (e.g., s Calif. will be changed to Calif. - southern California may be specified in discussion if desired).

# VOLUME 7 UPDATE (MUSTARDS, CAPERS, AND WILLOWS)

Volume 7, treating Magnoliophyta: Dilleniidae, part 2, is now scheduled for publication in mid to late 2007. The volume is being processed at the Missouri Botanical Garden Editorial Center with Lead Editor Jim Zarucchi and Taxon Editors Dave Boufford (Harvard University Herbaria) and Leila Shultz (Utah State University). This volume will contain treatments of five families, 117 genera, and approximately 895 species. It is expected that at least 250 species in the volume will be illustrated, many with insets (especially in certain genera of Brassicaceae – *Boechera*, *Draba*, etc.) to show specific structures.

# VOLUME 27–29 UPDATE (BRYOPHYTES)

The bryophyte (mosses, liverworts, and hornworts) volumes of FNA are 27, 28 and 29, in practice referred to as the Bryophyte Flora of North America; nearly 1900 species will be treated in the three volumes. A PDF version of Volume 27 including completed treatments of all genera (mostly acrocarpous mosses) was submitted to Chanticleer Foundation at the end of 2006. We expect the hardcopy publication by OUP in April or May of 2007. Volume 28 is scheduled for 2008, and volume 29 for 2010.

Dr. Terry T. McIntosh has joined the bryophyte editorial group as Taxon Editor. He will specialize in parallelization of descriptions and construction of keys. This is one of FNA's most attractive aims, and with any multi-authored effort, close attention is necessary. Terry is associated with the University of British Columbia Herbarium, and is an environmental contractor specializing in bryophytes. We welcome him to the team.

Volume 27 of the FNA is the first volume of an up-todate synopsis of the North American bryophyte flora north of Mexico, including Greenland. It will include introductory chapters on moss morphology and economic uses and treatments of most of the acrocarpous mosses. We especially appreciate the support, astonishing technical editing, and skilled composition of Jim Zarucchi, Kay Yatskievych, and Pat Harris. This work could not have been done without the endurance and vision of 35 authors and several past Taxon Editors who not only did not despair during the extended gestation of this work but devoted long hours of research towards making this a particularly thorough and detailed effort. The illustrator, P. M. Eckel, provides an especially attractive unity of style, and a valuable level of detail that does justice to the myriad anatomical details important in bryophyte taxonomy. This acknowledgment is made on behalf of the present bryophyte editorial group, including M.R. Crosby, C. Delgadillo M., T.T. McIntosh, L.R. Stark, and D.H. Vitt, by R.H. Zander, Lead Editor.

# VOLUME 6 UPDATE (PITCHER-PLANT AND SUNDEW FAMILIES, MALLOWS, PEONIES, AND VIOLETS)

Volume 6 (including the pitcher-plant and sundew families, mallows, peonies, and violets) will cover 24 families, 112 genera, 688 species, of which about 34% have been submitted and are in review and editing.

# VOLUME 8 UPDATE (INCLUDING STONECROP, HEATHER, HYDRANGEA, PRIMULA, AND SAXIFRAGE FAMILIES)

Volume 8, which will go to press in 2007, will include approximately 730 species in 132 genera and 20 families. The largest families in the volume are Crassulaceae, Ericaceae, and Saxifragaceae. Craig C. Freeman (University of Kansas) and Richard K. Rabeler (University of Michigan) are co-lead editors. Mary Ann Schmidt (Hunt Institute for Botanical Documentation) is the technical editor, helping to coordinate the efforts of seven taxon editors and 50 contributing authors.

Treatments for 15 families (75%), 108 genera (82%), and 596 species (82%) have been submitted as of January 20, 2007. Partial draft treatments for five more genera have been reviewed by the lead editors. The large, outstanding genera *Philadelphus* (Hydrangeaceae) and *Sedum* (Crassulaceae) contain 54% of the species not yet submitted for review.

Manuscript review is proceeding apace; 86% of all submitted manuscripts have been formatted by the technical editor, with most of those having gone through regional review. The editors are grateful to all of the regional reviewers in Canada and the U.S. for their careful reviews and insightful comments on Volume 8 manuscripts.

A determined effort by editors to work closely with authors on artwork has paid dividends for Volume 8. With help from Editorial Manager Kay Yatskievych, specimens have been pulled for nearly all of the 200+ illustrations that will appear in the volume. By mid October 2006, 63% of the illustrations were in pencil and 25% were in ink.

With four volumes expected to go to press in 2007, the lead editors hope to begin pre-press production on Volume 8 in early 2007.

## VOLUME 9 UPDATE (MAGNOLIOPHYTA: ROSIDAE, PART 2) (INCLUDING THE ROSE FAMILY)

Volume 9 will include some 631 species (number subject to change with submission of Rosaceae manuscripts) in 74 genera (possibly 75 if *Photinia* is segregated from *Aronia*) and 4 families. The largest family is Rosaceae with 620 species and 68 (or 69) genera. Luc Brouillet is lead editor for the volume. Helen Jeude is technical editor. Jim Phipps is taxon editor for Rosaceae, the sole taxon editor for the volume, all smaller families being handled by the lead editor. Marj Leggitt was assigned as lead artist for the volume; only *Rosa* and Crossossomataceae illustrations will be done in St. Louis.

The volume 9 editorial team met in Montreal on August 24–25, 2006. At that meeting, all manuscript processing procedures were reviewed to ensure a smooth flow between the lead, taxon, and technical editors, and preservation of top copies. A review was also made of progress and of generic assignment, and adjustments made where needed. In order to ensure that production would not be held by late manuscript reviews and corrections, the number of starting points was increased to about 20 (4 families + Rosaceae tribes), using the tribes as defined in Potter et al. (submitted) as a basis. A generic template for Rosaceae was developed using the 32 draft generic descriptions received from Rosaceae authors and distributed to all authors. This template is being used to harmonize manuscripts and has served already for all manuscripts returned to the author.

### (Volume 9 Update, continued from page 9)

The lead editor has worked with Craig Freeman and Rich Rabeler (vol. 8 lead editors) to develop a family description template for Rosales families. This gave rise to a proposed Dicot family template that is being circulated to the BoD for use in subsequent volumes of the FNA project.

As of January 2007, the Canada Center has received all 6 manuscripts for the three small families (100%), and within Rosaceae, 28 of 68 genera (41%), representing 107 of 623 species (17%). Meanwhile, 32 illustrations were drafted on a total of 141 (22%), of which more than half have been inked. Manuscript delivery should increase soon with several large genera promised in early 2007.

## VOLUMES 10 and 11 UPDATE (MAGNOLIOPHYTA: ROSIDAE, PARTS 3 & 4)

Volumes 10 and 11, treating Magnoliophyta: Rosidae, parts 3 and 4, are scheduled for completion and delivery for publication in late 2008. Various components of the volumes will be processed at Miami University in Ohio and at the Missouri Botanical Garden Editorial Center with Lead Editor Jim Zarucchi. Taxon Editors assigned to these two volumes include: for legumes Mike Vincent and Jay Raveill (University of Central Missouri), and for nonlegume families Leila Shultz (Utah State University) [Elaeagnaceae, Proteaceae, Podostemaceae, Haloragaceae, and Gunneraceae] and Dave Boufford (Harvard University Herbaria) [Lythraceae, Thymeleaceae, Trapaceae, Myrtaceae, Punicaceae, Onagraceae, Melastomataceae, Combretacese, Rhizophoraceae]. The volumes will contain treatments of 14 families (Caesalpiniaceae and Mimosaceae will be treated as part of a larger Fabaceae), 207 genera, and approximately 1850 species.

## ELECTRONIC RESOURCES

Southwest Environmental Information Network (SEINET).—SEINET (http://seinet.asu.edu/) the Southwest Environmental Information Network, created by a National Science Foundation Grant (DBI-9983132) to Peter McCartney, Corinna Gries, and collaborators at the Global Institute of Sustainability (GIOS) at Arizona State University, is a series of linked databases and accompanying web software that helps one use those databases. These databases include ecological and taxonomic information about various groups of organisms; of special interest to botanists in

general are specimen databases from the vascular plant herbaria of Arizona State University (ASU), University of Arizona (ARIZ), Northern Arizona University (ASC), Desert Botanical Garden (DES), Navajo Nation Herbarium (NAVA), and Grand Canyon Herbarium (GCBP); and lichen herbaria of Arizona State University (ASU) and Santa Barbara Botanical Garden (SBBG). The Arizona State University seed and fruits collection, pollen collection, and mammal collection are also linked and new databases will follow. Another National Science Foundation collaborative grant (DBI-0237418) to the curators at ASU, ARIZ and ASC helped complete the specimen databases, georeference their collections of vascular plants of Arizona, and augment the image library at ASU. This image collection of scanned specimens and photographs of live plants (many contributed by Max Licher of Sedona) are especially useful and can be used in conjunction with the specimen databases. This grant also supported additional software developed by Edward Gilbert and Robin Schroeder. The result is that we now have powerful tools for botanists, professional and nonprofessional, available for use.

Who knows what the potential uses of SEINET might be? You may be able to invent some of your own. In the future, we will be developing new web tools that will make SEINET even more useful.

For more information contact L.R. Landrum (les.landrum@asu.edu), E.E. Gilbert, R.T. Schroeder, and E. Makings at Arizona State University.

Celebrating Wildflowers...USDA Forest Service Website.—The USDA Forest Service website Celebrating Wildflowers is active and available at the url: http://www.fs.fed.us/wildflowers. Celebrating Wildflowers is dedicated to the enjoyment of the thousands of wildflowers growing on our national forests and grasslands and to educating the public about the many values of native plants.

Contributors from every area of the Forest Service assisted in the development of sections emphasizing area content such as Pollinators, Beauty of it All, Native Gardening, Just for Kids, and Teacher Resources. This new web site is the gateway to an enormous amount of botanical information provided by our partners, the majority of whom are reciprocating with links to our new web site. This will dramatically increase the traffic to our site and will also emphasize our close working relationship with our public and private partners. Our partners will soon be disseminating information about our new site to their audiences.

A number of other modules such as rare plants, native plant materials, ethnobotany, lichens, ferns, and other botany subject areas are currently under development and will be posted to the web site as they become finalized.

Under "Wildflower Links," a link to the FNA website can be found by scrolling down the page and looking under the section "Other Botanical Resources."

TAXACOM Celebrates 20 Year Anniversary.— Taxacom subscribers have been through a lot the last 20 years. This bubbling backchannel of news, announcements, and debates celebrated its 20th anniversary on January 12, 2007!

Brought to life by Dr. Richard Zander, **Taxacom** began its existence on the dark and snowy night of January 12, 1987 as a dial-up BBS at the Buffalo Museum of Science (Buffalo, New York).

In case you have not seen the report, **Taxacom** has been examined sociologically by Dr. Christine Hine, University of Surrey (UK), although its participants assuredly defy analysis. Hine's research summary is at: http://joni.soc.surrey.ac.uk/~scs1ch/taxacom.htm

Congratulations Richard, on planting a seed that just keeps on growing!—Contributed by James H. Beach, Biodiversity Research Center, University of Kansas, 1345 Jayhawk Boulevard, Lawrence, KS 66045.

# HERBARIUM NEWS

University of Kansas (KANU).—With funding from the USDA NRCS National Plant Data Center (NPDC), a new project will be carried out by the University of Kansas, R.L. McGregor Herbarium (KANU). The project, "Taxonomic Concept Mapping and Associated Data Maintenance," will be conducted in collaboration with the Flora of North America Association. The 12-month project will be conducted under KU's Cooperative Ecosystems Study Unit (CESU) Agreement with USDA—one of three ongoing or completed CESU projects at KU.

Briefly, KANU will help NPDC update the nomenclatural and taxon attribute data in the PLANTS database. These data eventually will be integrated into the PLANTS Web site to provide natural resource management assistance to the NRCS field offices, cooperators, and the public. NPDC will provide specific guidelines to be used by KANU for mapping taxon concepts between the 2006 PLANTS database and recent taxonomic revisions, including nomenclature used in Flora of North America. KANU will update taxon attributes, including common names, existing PLANTS distribution, duration, habit, and provenance.

An exciting part of the project is that KANU will use \$50,000 of funding from NPDC to establish a small


grant program to support the work of taxon specialists, who will be identified with assistance from FNAA. Taxon specialists will verify and populate data fields for the family/families for which s/he is responsible (excluding Asteraceae and Poaceae, where other efforts are ongoing), including families in FNA volumes not yet published. The size of individual subcontracts will depend on the number of species involved.

We think this project supports efforts to promote integration of FNA data into PLANTS, to establish a long-term relationship expanding collaboration between NRCS and the botanical taxonomic community, and to establish groundwork for families that will be treated in future FNA volumes.— *Submitted by Craig C. Freeman and Scott Peterson.* 

University of Montreal (MT).—Anne Bruneau has obtained a Canadian Foundation for Innovation (CFI) grant to establish a Biodiversity Consortium. This is 8M\$ of 19 M\$ (8M\$ or so coming from provinces, the rest from universities, mainly University of Montreal). The funding will provide the MT herbarium with new space and a database network with a web portal for all Canadian collections. This is good news for systematics in Canada. More information (in French) is available at: http:// www.fas.umontreal.ca/infofas/vol4\_no4/ FCI.html#biodiversite

# **RECENT PUBLICATIONS**

Steyermark's Flora of Missouri, Volume 2 (Dicots, Acanthaceae through Fabaceae, first part), by George Yatskievych. Missouri Botanical Garden Press.



Hardcover, 1180 pp., 193 full page plates of b/w illustrations. ISBN-10: 2930723490. \$48.00.

Steyermark's Flora of Missouri is an account of Missouri's vascular flora, including the pteridophytes, gymnosperms, and flowering plants growing spontaneously in the state.


The second of three volumes of the revised edition of Steyermark's Flora of Missouri contains treatments of

### (Recent Publications, continued from page 11)

the first half of the dicots, comprising 906 species in 45 plant families. It includes 193 full page plates of black and white drawings illustrating nearly all of the plants and a distributional map for each species. Among the plants featured in the book is the sunflower family, Asteraceae, the largest family in the flora, with 104 genera and 329 species. Also included are treatments of other large and economically important groups, such as the carrots (Apiaceae), mustards (Brassicaceae), and pinks (Caryophyllaceae). Each species is described in detail, and there are lengthy notes on taxonomy, distribution, plant uses, and conservation concerns. The Flora of Missouri Project is a collaboration between the Missouri Botanical Garden and the Missouri Department of Conservation. One of its main goals has been a revision of the late Julian Stevermark's exemplary manual, Flora of Missouri. It is available from Missouri Botanical Garden Press at http:// www.mbgpress.info/

### Illustrated Flora of East Texas, Volume 1

(*Gymnosperms, Ferns, and Monocts*), by George M. Diggs, Jr., Barney L. Lipscomb, Monique D. Reed, and Robert J. O'Kennon. Botanical Research Institute of Texas Press. Hardcover, 1614 pp, 1,200+ b/w figures,



pp, 1,200+ b/w figures, 1,000+ country distribution maps. ISBN 1-889878-12-X

Volume 1 of the *Illustrated Flora of East Texas* is the first fully illustrated flora for East Texas, a species rich area that contains more than two-thirds of all the plant species known for Texas. The book covers all the native and/or naturalized ferns and similar plants,

gymnosperms, and monocotyledons known to occur in East Texas, a total of 1,060 species. It is the only up-to-date compre-hensive guide to these groups of plants of this economically important region, which is approximately the size of Georgia. It presents information on the plant life of the area to meet the needs of students, teachers, wildflower enthusiasts, gardeners, ranchers, farmers, naturalists, conservationists, environmental consultants, researchers, and the general public. Of particular note for non-botanists are the illustrations and other visual materials. Line drawing illustrations are provided for all species, county distribution maps for almost all species, and a color section with nearly 200 photographs. It is the most fully illustrated flora for any area of the southeastern United States. The inviting layout, vegetation maps, and extensive introductory materials on the vegetation, geology, soils, climate, presettlement and early settlement conditions, and Texas botanical history make the book useful to a wide audience. Also of general interest are a number of appendices on topics such as botanically related internet addresses, conservation organizations, endemic species, nomenclature, species of conservation concern, suggested native ornamentals, and commercially important timber trees. The taxonomic treatments include family and generic synopses, keys and descriptions, derivations of scientific names, characters helpful in family recognition in the field, notes on toxic/poisonous and useful plants, and references to supporting literature. There is a literature cited section with over 4,000 references.

Volumes 2 and 3 (dicots) are forthcoming; no price has been set at this time. Volume 1 is available from BRIT Press at http://www.brit.org/Sida/ SidaBotMis.htm

### POSITIONS AVAILABLE

Graduate Study in Floristics, Rocky Mountain Herbarium.—The Rocky Mountain Herbarium (RM) seeks students interested in pursuing a M.S. degree in broad-scale floristics. The successful applicants are expected to be highly motivated individuals capable of working with limited supervision (following a period of training). The RM has completed 46 inventories (>500,000 numbered collections) in Arizona, Colorado, Idaho, Nebraska, New Mexico, Oregon, South Dakota, Utah, Washington, and Wyoming over the past 29 years with the goal of producing a critical flora of the Rocky Mountain region. The RM/RMS contains >800,000 accessions, a backlog >300,000 collections; the database is populated by >700,000 specimen records.

Recent floristic inventories include: Arapaho NF, e. San Juans, CO; Carson NF, Santa Fe NF, NM; e. Wind River Range, Grand Teton NP, WY, Buffalo Gap/ Oglala NG, SD/NE; new projects: the Cimarron/ Comanche NG, KS/CO and the Gallatin/w. Custer NFs (inc. Beartooth Plateau), MT/WY.

Documents describing the floristics program, the flora of the Rocky Mountains project, checklists for Wyoming and for Colorado, and the Atlas of the Vascular Plants of Wyoming are at http:// www.rmh.uwyo.edu and http:// uwadmnweb.uwyo.edu/botany/. For details, contact Ronald L. Hartman, University of Wyoming, Rocky Mountain Herbarium, Department of Botany, Dept. 3165, 1000 East University Ave., Laramie, Wyoming 82071; <u>rhartman@uwyo.edu</u>; 307/766-2236. Deadline for Graduate Applications, 1 February 2007.

**Graduate Student Herbarium Assistantship.**—The University of Northern Colorado Herbarium (http:// www.unco.edu/nhs/biology/environment/herbarium/) has a graduate student assistantship available beginning August 2007. The assistantship is a 40% appointment and is equivalent to a teaching assistantship available to a fully enrolled graduate student in the School of Biological Sciences. Tasks associated with the position include assisting the Curator with all aspects of herbarium curation.

Students must apply and qualify for admission to a graduate degree program in the School of Biological Sciences. Please submit your application electronically. Details on how to apply for admission to the graduate program at UNC can be found at: https:// www.unco.edu/applications/graduate/index.aspx. For additional information contact: Dr. Neil Snow, Curator of the Herbarium, University of Northern Colorado, Greeley, CO 80639, Email: neil.snow@unco.edu.

Assistant Professor-Taxonomic Botanist.-

Nominations and applications are invited for a fulltime, 9-month, tenure-track position of Assistant Professor-Taxonomic Botanist to begin August 2007. Salary is competitive and commensurate with academic preparation and experience.

Duties and responsibilities include, but are not limited to the following: teach undergraduate and graduate courses from among the areas of Introductory Biology (majors and nonmajors), Botanical Diversity, Plant Taxonomy, and Field Botany; serve as curator for the APSU Herbarium; and develop an externally funded Masters-level research program involving students.

*Required Qualifications:* A Ph.D. in botany, botanical ecology, or plant taxonomy is required, and college teaching experience is preferred. Candidate must have a record of scholarly achievement. Experience in the use of innovative, inquiry-based methods of instruction and current molecular research techniques are beneficial. Teaching assignments may involve travel to regional sites and/or distance learning venues. Experience with the taxonomy, ecology, and distribution of southeastern flora is required.

Application Procedure: Please submit letter of interest, curriculum vitae, graduate and undergraduate transcripts, statement of research interests and teaching philosophy, and three letters of recommendation to: Office of Human Resources, Austin Peay State University, Attn: HR Faculty Applications, Department of Biology, PO Box 4507, Clarksville, TN 37044; Email: FacultyApplications@apsu.edu mailto:FacultyApplications@apsu.edu; Fax: (931) 221-7105.

For questions pertaining to this position you may contact Dr. Don Dailey, Chair, Department of Biology at daileyd@apsu.edu or phone 931-221-7781

Review of applications will continue until position is filled. Minorities, women, and members of other protected groups are encouraged to apply. Austin Peay State University is an Affirmative Action/Equal Opportunity Employer.

**Botanist in the Department of Natural Sciences.**—The Bishop Museum in Honolulu, Hawaii is seeking candidates for the position of botanist in the Department of Natural Sciences.

*Description:* Conducts original research related to Museum collections; seeks financial support through grants, contracts, and professional contacts to further research and/or support museum programs. Maintains an active scholarly publication record. Conducts field work to improve and enhance the collections; assists with collection management procedures (loan processing, accessions, cataloging, etc.); analyzes and provides identifications of specimens. Participates in general departmental operational planning, which includes planning and development of immediate and long term goals and objectives. Reports to the Chairman of Natural Sciences.

*Qualifications:* Ph.D in systematic botany with some experience. Individuals interested in employment are encouraged to apply and to submit resumes. (Interviews by appointment only.) It is our policy to consider all qualified applicants for all positions without regard to race, color, religion, sex, national origin, age, marital status, or the presence of a non-job-related medical condition or disability.

Excellent benefits and free parking. Submit resume and cover letter with names of three references by either. E-mail: judim@bishopmuseum.org; fax: Human Resources Department at 1-808.848.4151; or Mail: Bishop Museum, Human Resources Department, 1525 Bernice Street, Honolulu, HI 96817, USA.

**Postdoctoral Position in** *Solanum* Systematics.—A postdoctoral position at the University of Utah is available on an internationally collaborative project to produce a global monograph of the genus *Solanum* 

### (Positions Available, continued from page 13)

(Solanaceae). The project is one of several Planetary Biodiversity Inventory programs funded by the National Science Foundation. Solanum includes between 1000 and 2000 species and is one of the largest genera of angiosperms. The species level taxonomy, including images, keys and specimen data, are available over the Internet at our project website, the Solanaceae Source (http://www.nhm.ac.uk/ solanaceaesource/). Responsibilities include monographic taxonomy of selected species groups of solanums; specimen and image databasing and manipulation; field work for the collection of herbarium, seed and silica gel samples; generation of molecular data for phylogeny reconstruction (mainly sequences of chloroplast and nuclear genes); maintenance and analysis of living greenhouse collections of Solanaceae; data analysis, presentation, and publication; training and supervision of undergraduate lab assistants; and oversight of routine lab activities. Candidates should have a Ph.D. and experience in plant systematics; experience with Solanaceae is preferred but not required, as is experience with field work, molecular systematics and a variety of methods of data analysis. The position is

available for one year beginning immediately and extendable for up to several years as long as funds are available and satisfactory progress is demonstrated.

Electronic submission of applications is encouraged.

Review of applications will begin immediately and continue until a suitable candidate is chosen. Applicants should submit a statement of interest and description of past experience, a curriculum vitae, and contact information (names, *Si* email addresses, dra and phone numbers) of three references to:



Silene uralensis subsp. uralensis drawn by Yevonn Wilson-Ramsey Flora of North America Volume 5, page 203

Lynn Bohs, Department of Biology, 257 South 1400 East, University of Utah, Salt Lake City, UT 84112 USA; E-mail: bohs@biology.utah.edu; Phone: (801) 585-0380

Information on the Biology Department at the University of Utah is available at www.biology.utah.eduThe University of Utah is an Equal Opportunity Employer. Editorial Assistant on the Flora of China.—Based in the Research Division and supervised by the Flora of China Co-Director, the job involves editing botanical text for the Flora of China (plant names and associated bibliographic references, identification keys, lists of synonyms, plant descriptions, habitat data, geographic distributions, discussions, and indexes).

#### Job duties are:

- Editing the text to make it conform to high standards of logic, syntax, grammar, spelling, and internal consistency, as detailed in the Flora of China Guidelines
- \* Identifying errors and correcting them where possible
- \* Finding and photocopying/scanning literature in the Missouri Botanical Garden library
- \* Inputting corrections received from coauthors, reviewers, editors, and proofreaders
- \* Inputting and editing index fields and generating indices
- \* Proofreading
- Working with other editors and the team members responsible for page make-up and publication

### Required qualifications:

- Bachelor's degree with a major in a science subject
- \* Experience in editing scientific texts
- \* Excellent written English skills
- \* Ability to pay meticulous attention to detail
- Computer experience including a thorough knowledge of Microsoft Word
- \* Good inter-personal and communication skills

### Preferred qualifications:

- Higher degree in a science subject, or equivalent experience
- Knowledge of botanical terminology
   Experience with floras or botanical
- monographs

Please apply online at http://www.mobot.org, under "Opportunities" and reference job number G014. Please direct any questions to Charlene Watson (ph: 314-577-9583 or charlene.watson@mobot.org).

### MEETINGS

Botany and Plant Biology 2007 Joint Conference will be held at Hilton Chicago, Chicago, Illinois, 7-11 July 2007. For more information on Botany 2007, visit http://www.botanyconference.org/.

# Flora of North America Volumes Available

Each volume \$95.00. Consider having a standing order—they get 25% off cost of every volume.

1 cm

5 mm

Prices vary outside the U.S. For Canadian orders go to: http://www.oup.com/ca; for other countries go to www.oup.com.

**Volume 1:** *Introduction(including climate, soils, paleontology, vegetation, phytogeography, Humankind and the Flora, and Classifications and Classification Systems* 1993 ISBN 0-19-505713-9

Volume 2: Pteridophytes and Gymnosperms 1993 ISBN 0-19-508242-7

**Volume 3:** Magnoliidae and Hamamelidae(32 families including Fagaceae, Magnoliaceae, Ranunculaceae, and Papaveraceae) 1997 ISBN 0-19-511246-6

**Volume 4:** *Caryophyllidae*, (10 families including Chenopodiaceae, Cactaceae, and Nyctaginaceae) 2004 ISBN 0-19-517389-9

**Volume 5:** Caryophyllidae (Caryophyllaceae, Plumbaginaceae, and Polygonaceae) 2005 ISBN 0-19-522211-3

Volume 6: Magnoliophyta: Dilleniidae, part 1 Forthcoming

**Volume 7:** *Magnoliophyta: Dilleniidae, part 2* (including Salicaceae and Brassicaceae) Late 2007 ISBN 0-19-531822-7

**Volume 8:** Magnoliophyta: *Dilleniidae*, *part 3 and Rosidae*, *part 1* Late 2007

Volume 9: Magnoliophyta: Rosidae, part 2 Forthcoming

**Volume 19:** *Asteridae (10 tribes including Cynareae, Chichoreae, Gnaphalieae, and Anthemideae) 2006 ISBN 0-19-530563-9* 

**Volume 20:** *Asteridae (Astereae and Senecioneae)* 2006 *ISBN 0-19-530564-7* 

**Volume 21:** *Asteridae (Heliantheae and Eupatorieae)* 2006 *ISBN 0-19-530565-5* 

**Volume 22:** Alismatidae, Arecidae, Commelinidae (in part), and Zingiberidae (30 families, most of the aquatic monocots) 2000 ISBN 0-19-513729-9

**Volume 23:** Commelinidae:Cyperaceae 2003 ISBN 0-19-515207-7

Volume 24: Commelinidae: Poaceae, Part 1 2007 ISBN 0-19-531071-9

**Volume 25:** *Magnoliophyta:* Commelinidae (in part): Poaceae, Part 2 2003 ISBN 0-19-515208-5

**Volume 26:** Magnoliophyta: Liliidae: Liliales and Orchidales (11 families including Iridaceae, Liliaceae, and Orchidaceae) 2003 ISBN 0-19-515-208-5

Volume 27: Bryophytes part 1 Early 2007 ISBN 0-19-531-823-4

For information about the Flora project go to www.fna.org. For more information about the books go to www.oup.com/us/fnaseries

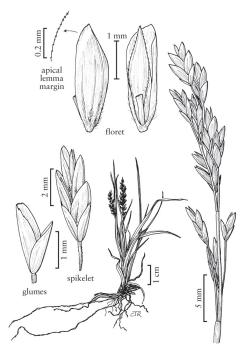


*Eriogonum umbellatum* var. *nevadense* drawn by John Myers Flora of North America Volume 5, page 341

## Grass Volume published Volume 24, Commelinidae: Poaceae, Part 1

Poaceae now complete! Oxford University Press sent an advance copy to Mary Barkworth at the end of January and is now filling the orders that they have on hand. Together, volumes 24 and 25 (published in 2003) provide descriptions, keys, and illustrations for more than 1370 grass species, of which about 900 are native to or established in the *Flora* area. Distribution maps are provided for the native and established species.

The layout of the two volumes is a compromise between that of A.S. Hitchcock's *Manual of Grasses of the United States* and that used by other volumes of FNA. We tried to select the best of each. Most of the illustrations are completely original, not redrawn from those in the *Manual*. All are designed to complement the keys. The illustrations and the distribution maps for both volumes are already available at http://herbarium.usu.edu/webmanual/. We are working at making the text material available on line.



Puccinellia bruggemannii drawn by Cindy T. Roché Flora of North America Volume 24, page 470

Flora of North America Newsletter Missouri Botanical Garden P. O. Box 299 St. Louis, Missouri 63166 USA

Non-profit Org. U.S. Postage **PAID** St. Louis, MO Permit No. 3566